# **Donner Springs Elementary School**

2023-2024 SCHOOL PERFORMANCE PLAN



## **Student Success Goal**

During the 2023-2024 school year, in English Language Arts (ELA) Core Curriculum & Instruction, 3rd – 5th grade students who take the ELA Nevada State Smarter Balanced Assessment will achieve an overall increase in ELA proficiency from 21% to 26% of students above the Meets Standards or Exceeds Standards criteria level score.

Students in grades K-3 will show a 5% increase in ELA proficiency (above 40<sup>th</sup> percentile) from the 2022-23 school year as measured by ELA Measures of Academic Progress (MAP) RIT score.

### To support students to achieve this goal, we will conduct:

- 1. Professional Development around Science of Reading.
- 2. Observation of other teachers/grade levels (with ongoing support).
- 3. Co-teaching with coaches/administrators (with ongoing support).

## Student, Staff, and Family Partnerships Goal

During the 2023-2024 school year absenteeism will decrease in the following categories:

- The total number of students approaching chronic absenteeism (> 5%) will decrease by 5%
- The total number of students experiencing chronic absenteeism (> 10%) will decrease by 3%
- The total number of students experiencing severely chronic absenteeism (> 20%) will decrease by 1%

-----

#### To support students and families to achieve this goal, we will:

- 1. Provide opportunities for family voice and engagement.
- 2. Survey families regarding needs
- 3. Parent Teacher Organization monthly meetings
- 4. Provide opportunities for volunteering.
- 5. Monthly Coffee Conversations with Admin
- 6. Events dedicated to academics and community building.
- 7. Daily connections between schools and families

### **Resources for Parents and Families**

# **Quick Tips for Families**

**Get involved!** Contact Ana Hernandez-Rosas for information about volunteering with our school.

**Stay connected!** Let the front office know if your phone number, email or home address has changed.

Know your child's teachers! We are here to support your child's learning journey.

## **Resource Links**

#### **Infinite Campus Parent Portal**

See your child's grades, assignments, attendance information and important updates

www.washoeschools.net/ICparent

#### **Family Resource Centers**

Basic needs assistance, resource referrals, and help with accessing services like SNAP www.washoeschools.net/FRC

#### **Care Solace**

Free and confidential help to access mental health care providers in your community

www.washoeschools.net/Care

# Donner Springs Elementary





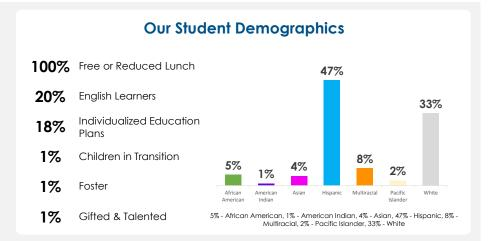
#### **OUR WCSD PROMISE**

We will know every student by NAME, STRENGTH AND NEED so they graduate prepared for the future they choose and we will deliver on this promise in partnership with our FAMILIES and COMMUNITY.



#### **Total Enrollment**

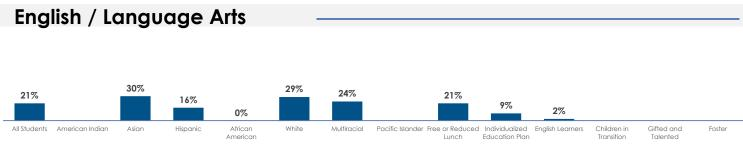
448



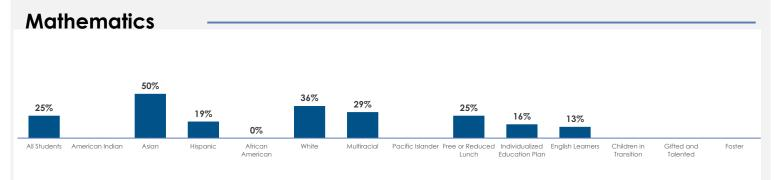


# Smarter Balanced Assessment Percent Achieving 'At or Above' Standard





English / Language Arts: Percentage achieving "At or Above" standard (2022-2023): 21% - All Students, \* - American Indian, 30% - Asian, 16% - Hispanic, 0% - African American, 29% - White, 24% - Multiracial, \* - Pacific Islander, 21% - Free or Reduced Lunch, 9% - Individualized Education Plan, 2% - English Learners, \* - Children in Transition, \* - Gifted and Talented, \* - Foster



Mathematics: Percentage achieving "At or Above" standard (2022-2023): 25% - All Students, \* - American Indian, 50% - Asian, 19% - Hispanic, 0% - African American, 36% - White, 29% - Multiracial, \* - Pacific Islander, 25% - Free or Reduced Lunch, 16% - Individualized Education Plan, 13% - English Learners, \* - Children in Transition, \* - Gifted and Talented, \* - Foster



10%

Percentage of students achieving 'At or Above' Standard



26%

Percentage of students missing 10% or more of school days

Scan to see more data!



<sup>\*</sup> Data are intentionally left blank when the student population that makes up the data point are less than 10 (N < 10).